Product information presented here reflects conditions at time of publication. Consult factory regarding discrepancies or inconsistencies.





SECTION: 2.20.025 FM1722 1009

> Supersedes 1108

MAIL TO: P.O. BOX 16347 • Louisville, KY 40256-0347 SHIP TO: 3649 Cane Run Road • Louisville, KY 40211-1961 (502) 778-2731 • 1 (800) 928-PUMP • FAX (502) 774-3624

(Tested to UL778 and

CSA22.2 108 Standards)

visit our web site: www.zoeller.com

## **COMPARE THESE FEATURES**

- 115V single phase/60 Hz, .3 HP,
   3.1 Amps, 3400 RPM.
- Thermal overload protection.
- Non-corrosive engineered plastic motor housing, pump housing and base.
- No steel sheet metal parts to rust or corrode.
- All stainless steel screws, switch arm, and lower motor housing.
- · Oil-free.
- 2-pole float operated mechanical switch.
- Solid buoyant polypropylene float.
- · Engineered plastic impeller.
- · UL Listed 9' cord with 3-prong plug.
- Maximum temperature for dewatering.
   110°F (43°C).
- Passes 3/8" inch spherical solids.
- 1½" NPT discharge.
- Non-clogging vortex impeller.
- On point— 7-3/8"
  Off point— 3-5/8".
- Major width 9-1/16"
   Height 11-13/16".



ALL MODELS ARE COMPLETELY SUBMERSIBLE HERMETICALLY SEALED

Watertight - dust tight.

# Model 72

(For Pump Prefix Identification see News & Views 0052)

# "AQUA-MATE"

SUBMERSIBLE PUMP FOR DEWATERING (SUMP)



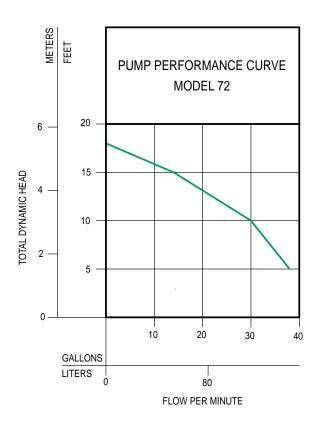
PASSES 3/8" SPHERICAL SOLIDS 11/2" NPT DISCHARGE



MODELS AVAILABLE

Automatic or Nonautomatic





CONSULT FACTORY
FOR SPECIAL APPLICATIONS

- Variable level Float Switches available.
- Variable level long cycle systems available.
- · Alarm systems available.
- · Duplex systems available.

Single Seal	Control Selection					
Model	Volts - Ph		Mode	Amps	Simplex	
M72	115	1	Auto	3.1	1	
N72	115	1	NonAuto	3.1	2	
BN72	115	1	Auto	3.1	*	

<sup>\*</sup>Single piggyback switch included.

#### **SELECTION GUIDE**

- 1.Integral float operated mechanical switch, no external control required.
- 2. Single piggyback variable level float switch or double piggyback variable level float switch. Refer to FM0477.

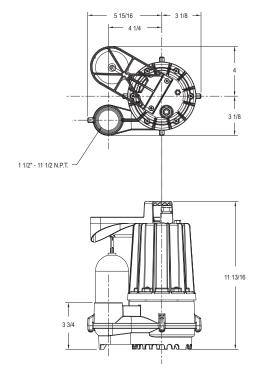
For information on additional Zoeller products refer to catalog on Piggyback Variable Level Float Switches, FM0477; Electrical Alternator, FM0486; Mechanical Alternator, FM0495; Sump/Sewage Basins, FM0487; and Single Phase Simplex Pump Control/Alarm Systems, FM0732.

#### ▲ CAUTION

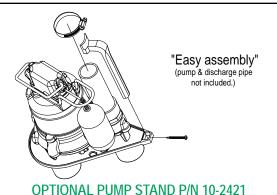
All installation of controls, protection devices and wiring should be done by a qualified licensed electrician. All electrical and safety codes should be followed including the most recent National Electrical Code (NEC) and the Occupational Safety and Health Act (OSHA).

MC	DEL	72		
Feet	Meters	Gal.	Liters	
5	1.5	38	144	
10	3.0	30	114	
15	4.6	14	53	
Shut-off Head:		18 ft. (5.5 m)		

012051A



SK1924



- · Reduces potential clogging by debris.
- · Replaces rocks or bricks under the pump.
- · Made of durable, noncorrosive ABS.
- · Raises pump 2" off bottom of basin.
- Provides the ability to raise intake by adding sections of 1½" or 2" PVC piping.
- Attaches securely to pump.
- Accommodates sump, dewatering and effluent applications. NOTE: Make sure float is free from obstruction.

### RESERVE POWERED DESIGN

For unusual conditions a reserve safety factor is engineered into the design of every Zoeller pump.